## Thistle Cross Stitch Pattern





Stitches: 81x78


Size: 5.79 x 5.57 inches or 14.70 x 14.15 cm


Find out more at needlepointnook.com














## Instructions and Symbol Key for Design "Thistle - National Flower of Scotland"

Fabric: 14 count White Aida

**Stitches:** 81 x 78 **Size:** 5.79 x 5.57 inches or 14.70 x 14.15 cm

Colours: DMC

## Cross Stitch

erood etitori								
٠	<u>Sym</u>	<u>No.</u>	Colour Name	<u>Strands</u>	<u>Sym</u>	<u>No.</u>	Colour Name	<u>Strands</u>
		208 904	Pansy lavender Avocado green	2 2		319	Shadow green	2

This chart has been designed and printed with our best intentions of being without mistakes. However, the possibility of human error, printing mistakes or the variation of individual stitching does exist, and we regret that we cannot be responsible for this.

Note: The shaded blocks on the chart represent overlapping stitches.
Produced using Cross Stitch Professional for Windows
Copyright © Irene Crafts 2022 All rights reserved.



















## Hello stitching enthusiasts,

I'm Iryna, the creative force behind Needlepoint Nook, and I'm delighted to share my passion for cross stitch, needlepoint, and embroidery patterns with you. With a love for samples, space, and ethno style, I bring a unique blend of inspiration to my designs, ensuring each pattern is a work of art.

Whether you're an experienced stitcher or just starting, my patterns are designed to ignite your creativity and transport you to a world of beauty and imagination.

I take great pride in curating patterns that are not only visually beautiful but also easy to follow and stitch. Each design undergoes meticulous testing to ensure the best possible results. With clear instructions, color charts, and stitch guides, you'll find joy in bringing these patterns to life, one stitch at a time.

To explore my collection and start your next stitching project, visit my website at <u>needlepointnook.com</u>. There, you'll find many patterns that showcase my passion for blending artistry, culture, and the universe's wonders.

Have a question or need assistance? Don't hesitate to reach out to me directly at <u>iryna@needlepointnook.com</u> I'm always here to support you on your stitching journey, providing guidance, answering your queries, or simply sharing your progress in the excitement.

Sign up now at <u>needlepointnook.com</u> to become a part of our stitching family and unlock access to a world of needlework wonders.

Thank you for choosing Needlepoint Nook as your destination for exceptional needlework patterns. Let's stitch our way together to endless creativity, shared inspiration, and the joy of bringing art to life. Happy stitching!

Warm regards, Iryna Stegnii Needlepoint Nook

Website: needlepointnook.com
Email: iryna@needlepointnook.com

